

- I. Revision of Financial Results Forecast for Fiscal 2008
- **II. Actions**
 - (1) Business Environment and our Challenges
 - (2) Recovery Plan
 - (3) New Business Model
 - (4) Action Plan for Key Business
 - Mobile Phone
 - Health- and Environment-related Business
 - Solar Cells
 - LCDs (New LCD Plant start operations in Oct 2009)

SHARP

I. Revision of Financial Results Forecast for Fiscal 2008

SHARP

Revision of Financial Results Forecast for Fiscal 2008 (Consolidated)

(billions of yen)

	Previous Forecast		Current Forecast		
	(09/2/6)	Y on Y		Y on Y	Difference from last forecast
Net Sales	2,900	-15.1%	2,850	-16.6%	-50
Operating Income	-30	-	-60	-	-30
Net Income	-100	-	-130	-	-30

SHARP

Main Variance Factors From Previous Forecasts

- Expenses for optimizing the inventory level of LCD TVs and LCD panels
- Approx. 30 billion yen
- <Sharp LCD TV retailers' inventory (comparison to monthly sales)>

(Source: Sharp)

US: 3.3months (September. 2008) → 0.7months (Feb.2009) Japan: 2.1months (September. 2008) → 0.8months (Mar.2009)

- Additional posting of Business Restructuring Charges and Loss on Sales and Retirement of Noncurrent Assets
 - Additional 9 billion yen (approx.) posted for business restructuring mainly related to LCD business
 - Disposal of old facilities for electronic components and devices business:

Additional 4 billion yen (approx.) posted for loss on sales and retirement of noncurrent assets

loss on sales and retirement of noncurrent assets

- Increase of Loss on Impairment of Investments in Securities

- Approx. 6.4 billion yen additional loss due to drop in stock market

Actions to recover revenue in Fiscal 2009

SHARP

1

Forecast of Extraordinary Items in Other Expenses for Fiscal 2008

(billions of yen)

	Previous Forecast (09/2/6)	Current Forecast	Difference
Loss on impairment of investments in securities	43.3	49.7	+6.4
Loss on Valuation of Inventory	7.6	7.6	0
Restructuring Charges	50	59	+9
Loss on violation of the antitrust law	12	12	0
Others	5.8	15.4	+9.6

SHARP

II. Actions

SHARP

6

(1) Business Environment and our Challenges

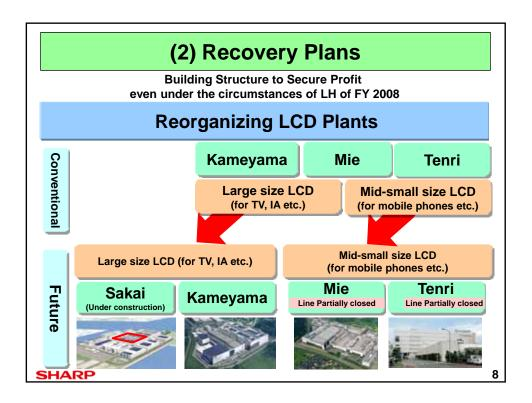
<Business Environment>

- Decrease in demand due to rapid drop of economy
- Aggravated trade conditions due to stronger yen etc.
- Price decline in digital products
- Division of world economy into blocks
- Deteriorated solar market in Europe due to financial crisis

<Our Challenges>

- Slowdown of investment-driven business models, such as LCD
- Reduced competitiveness at old LCD production lines
- Price decline and sluggish growth in vertically integrated products such as LCD TV and mobile phone
- Aggravated cash flow

SHARP



Personnel Reallocation

"Strengthen Sales Activities to Expand Sharp's Scope of Business"

Japan: Strengthen key business areas / sales divisions

- Reallocate approx. 1,700 personnel to key business areas / sales divisions
- Expand B to B solution business
- Reduce approx. 1,500 contract employees in Japan (due to expiration of the contract)

Global: Strengthen sales force in emerging economies

- China
 - Strengthen mobile phone business
 - Establish marketing research office

SHARP

Reduction of remuneration to directors and salary of managers

- Reduction of Remuneration to Directors
- <Remuneration per month> (Mar. to Sep. 2009)
 - Directors and Executive Officers: 30-5% reduction
 - Corporate Auditors: 5% voluntary reduction
- <Bonuses>
 - No payment of bonuses in June 2009

50-30% reduction in actual annual remuneration

- Managerial staff: 20-10% reduction in annual salary

SHARP 10

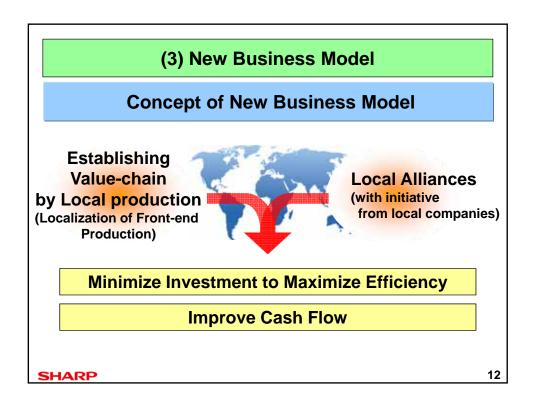
Total Cost Reduction

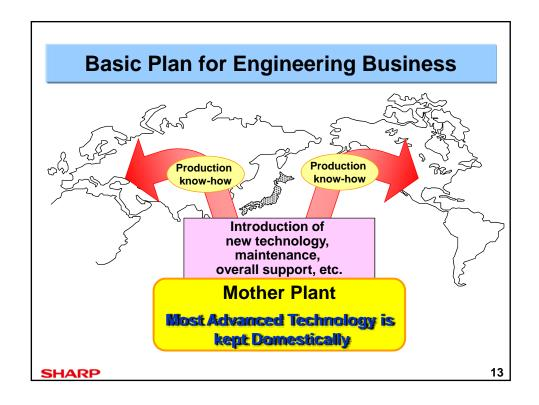
Reduce Total Cost by 200 Billion Yen compared to FY2008 cost *

- Reduce fixed cost by 100 billion yen
 - Labor Cost : reduce approx. 45 billion yen
 - Depreciation : reduce approx. 35 billion yen
- Reduce variable cost by 100 billion yen
 - Advertisement expenses
 - Utilities
 - Transportation expenses
 - Other outsourcing costs / patent costs / entertainment cost etc.

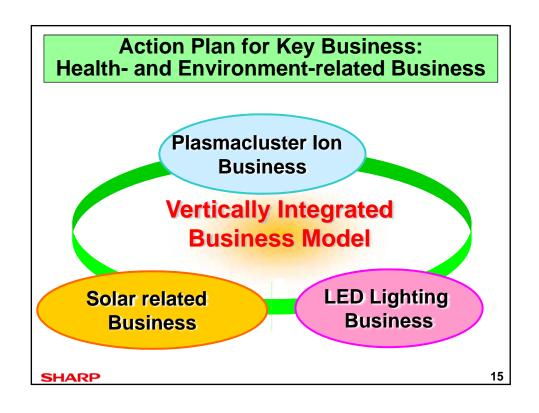
*the cost for start of LCD panel plant operation in Sakai city is not included

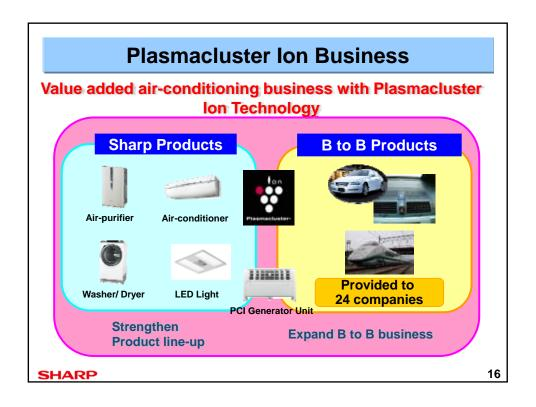
SHARP 11



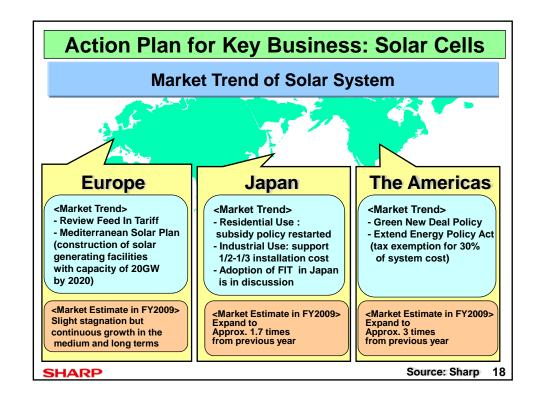


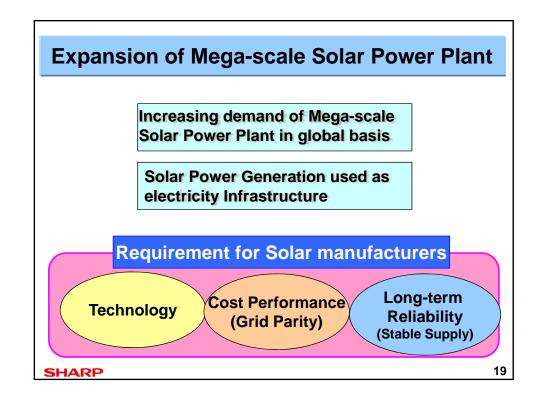


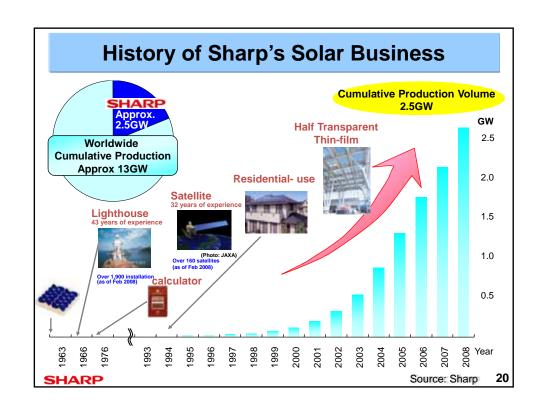


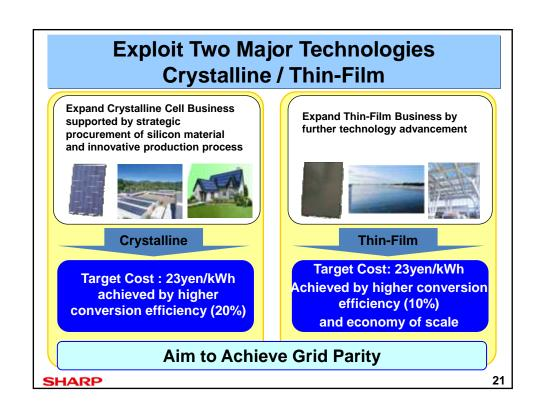


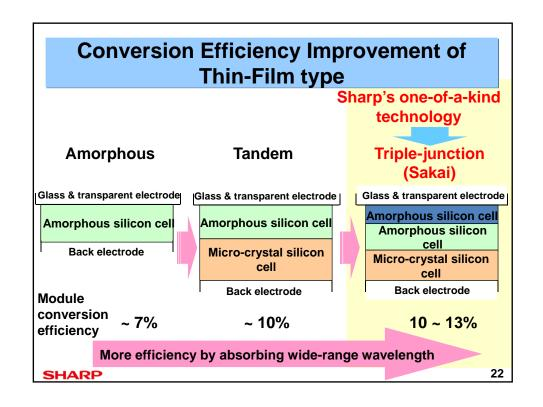


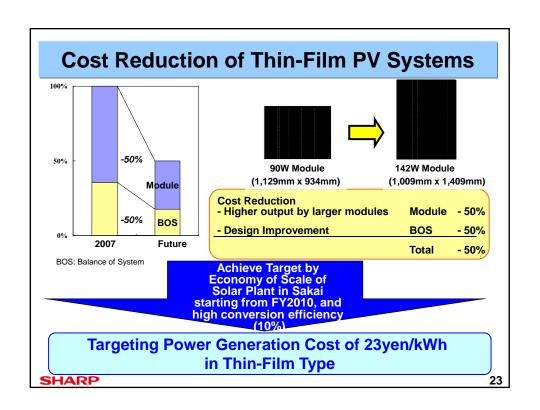












Action Plan for Key Business: LCDs

Start Operations of LCD panel plant (Sakai) in October 2009



- Start Operations of LCD panel Plant in October 2009
- World's First 10th Generation mother glass substrate
- Integrate Know-How of companies ranging from infrastructure facilities to components manufacturers

SHARP 24

<Forward-Looking Statements>

This presentation material contains certain statements describing the future plans, strategies and performance of Sharp Corporation and its consolidated subsidiaries (hereinafter "Sharp"). These statements are not based on historical or present fact, but rather assumptions and estimates based on information currently available. These plans, strategies and performance are subject to known and unknown risks, uncertainties and other factors. Sharp's actual performance, business activities and financial position may differ materially from the assumptions and estimates supplied on account of such risks, uncertainties and other factors. Sharp is under no obligation to update these forward-looking statements in light of new information, future events or any other factors. The risks, uncertainties and other factors that could affect actual results include, but are not limited to:

- (1) The economic situation in which Sharp operates
- (2) Sudden, rapid fluctuations in demand for Sharp's products and services, as well as intense price competition
- (3) Changes in exchange rates (particularly between the yen and the U.S. dollar, the euro and other currencies)
- (4) Sharp's ability to respond to rapid technological changes and changing consumer preferences with timely and cost-effective introductions of new products and services
- (5) Regulations such as trade restrictions in other countries
- (6) Litigation and other legal proceedings against Sharp

Copyright © 2009 SHARP CORPORATION, All Rights Reserved.

SHARP 25