# **Graphing Solution Region of Inequalities**

The solution region of an inequality consists of all points (a, b) such that when x = a, and y = b, all inequalities are true.

### **Example**

Check to see if given points are in the solution region of a system of inequalities.

1. Graph the solution region of a system of inequalities:

$$\begin{array}{l}
 x + 2y \le 1 \\
 x^2 + y \ge 4
 \end{array}$$

**2.** Which of the following points are within the solution region? (-1.6, 1.8), (-2, -5), (2.8, -1.4), (-8,4)

**Before** There may be differences in the results of calculations and graph plotting depending on the setting. **Starting** Return all settings to the default value and delete all data.

## Step & Key Operation

(When using EL-9650/9600c)
\*Use either pen touch or cursor to operate.

## <u>Display</u>

(When using EL-9650/9600c)


#### **Notes**

**1-1** Rewrite the inequalities so that the left-hand side is *y*.

$$x + 2y \le 1 \rightarrow y \le \frac{1-x}{2}$$
$$x^2 + y \ge 4 \rightarrow y \ge 4 - x^2$$

**1-2** Enter  $y = \frac{1-x}{2}$  for Y1 and  $y = 4 - x^2$  for Y2.

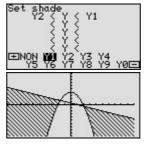




**1-3** Set the shade and view the solution region.

2nd F DRAW G \* 1





 $Y2 \le y \le Y1$ 

**2-1** Set the display area (window) to : -9 < x < 3, -6 < y < 5.

WINDOW (-) 9 ENTER 3 ENTER

ENTER (-) 6 ENTER 5 ENTE

Window (Rect)
Xmin=-9
Xmaz=3
Xscl=1
Ymin=-6
Ymaz=5
Yscl=1

#### **Step & Key Operation**


(When using EL-9650/9600c)
\*Use either pen touch or cursor to operate.

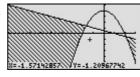
#### Display

(When using EL-9650/9600c)

#### Notes

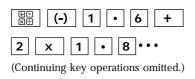
**2-2** Use the cursor to check the position of each point. (Zoom in as necessary).

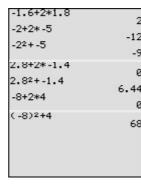




Points in the solution region are (2.8, -1.4) and (-8, 4). Points outside the solution region are (-1.6, 1.8) and (-2, -5).

**2-3** Substitute points and confirm whether they are in the solution region.





- (-1.6, 1.8):  $-1.6 + 2 \times 1.8 = 2$ This does not materialize.
- (-2, -5):  $-2 + 2 \times (-5) = -12$  $(-2)^2 + (-5) = -1$
- → This does not materialize.
- (2.8, -1.4):  $2.8 + 2 \times (-1.4) = 0$  $(2.8)^2 + (-1.4) = 6.44$
- → This materializes.
- (-8, 4):  $-8 + 2 \times 4 = 0$  $(-8)^2 + 4 = 68$
- → This materializes.

Graphical solution methods not only offer instructive visualization of the solution process, but they can be applied to inequalities that are often very difficult to solve algebraically. The EL-9650/9600c/9450/9400 allows the solution region to be indicated visually using the Shading feature. Also, the free-moving tracer or Zoom-in feature will allow the details to be checked visually.